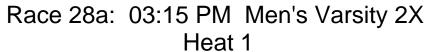
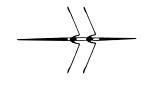
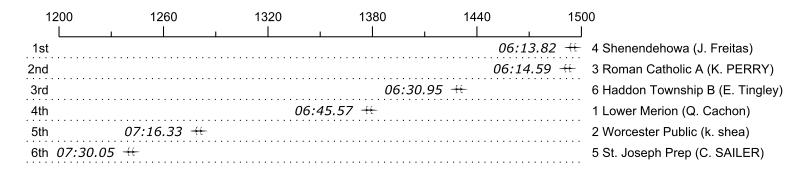


## 2016 National Schools'





| Place | Lane | Organization                   | Net Time | %     | Delta    | Split       | Pts |
|-------|------|--------------------------------|----------|-------|----------|-------------|-----|
| 1st   | 4    | Shenendehowa (J. Freitas)      | 06:13.82 |       |          |             |     |
| 2nd   | 3    | Roman Catholic A (K. PERRY)    | 06:14.59 | 0.2%  | 00:00.77 | 00:00:00.77 |     |
| 3rd   | 6    | Haddon Township B (E. Tingley) | 06:30.95 | 4.6%  | 00:16.36 | 00:00:17.13 |     |
| 4th   | 1    | Lower Merion (Q. Cachon)       | 06:45.57 | 8.5%  | 00:14.62 | 00:00:31.75 |     |
| 5th   | 2    | Worcester Public (k. shea)     | 07:16.33 | 16.7% | 00:30.76 | 00:01:02.51 |     |
| 6th   | 5    | St. Joseph Prep (C. SAILER)    | 07:30.05 | 20.4% | 00:13.72 | 00:01:16.23 |     |



Printed: 2024-Jun-01 07:32 AM